

TDK-71

THERMODYNAMIC STEAM TRAP

GENERAL FEATURES

Ayvaz TDK-71 thermodynamic steam traps leak tightness parts are made of stainless steel and body is made of stainless steel casting. Output pressure shouldn't pass %80 of initial pressure at operating conditions. TDK-71 can work automatically depending on condensate load. We can supply all spare parts. Filter is type Y and cleaning is very easy.


Ayvaz TDK-71 should be assembled to the pipe line at horizontal position for working efficiently and long working time. Isolation valves should be used for safety during the maintenance and steam traps changing.

Product Features

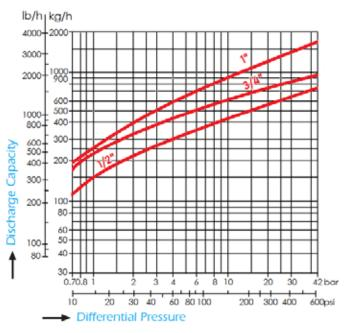
Body	Stainless Steel AISI 304
Cover	Stainless Steel AISI 304
Internals and float	Stainless Steel AISI 304
Connection Types	Threaded

Operation Conditions

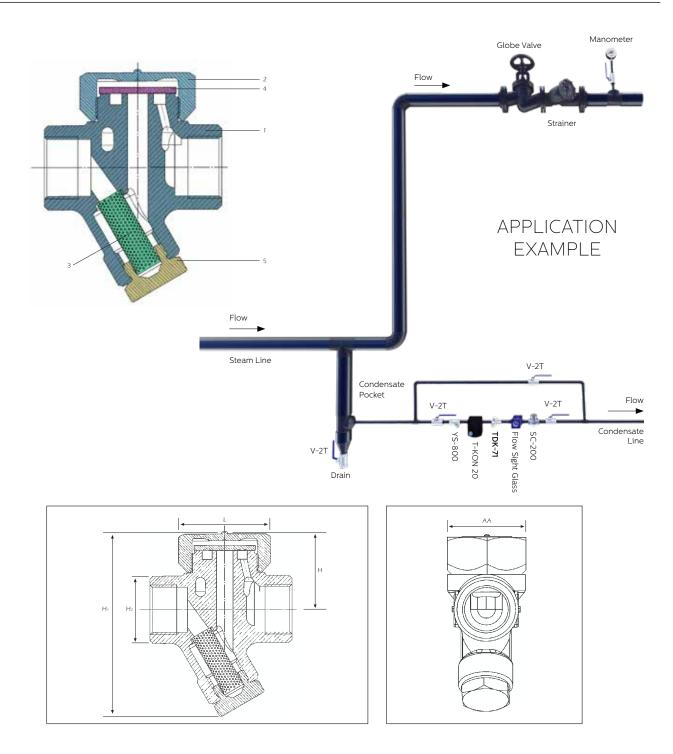
Max. Operating Pressure (PMO)	42 bai
Body Pressure Class	PN63
Max. Operating Temperature (TMO)	400°C







TDK-71 THERMODYNAMIC STEAM TRAP



	SPARE PARTS		DIMENSIONS				
No	Name	Material	Size	L	Н	H1	H2
1	Body	Stainless Casting ASTM A743(CA 40F)	1/2"	78	41	95	33
2	Cover	Stainless Steel AISI 304	3/4"	90	43	110	39
3	Strainer	Stainless Steel AISI 304	1"	95	52	124	45
	Screen						
4	Disc	Stainless Steel AISI 420					
5	Discharge	Stainless Steel AISI 304					
	Bolt						


AA

TDK-71 THERMODYNAMIC STEAM TRAP

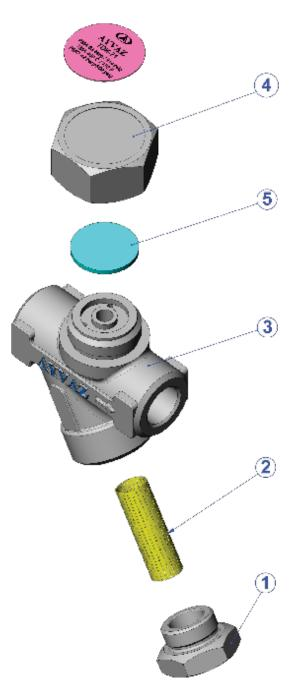
OPERATION

At start-up, the disc is pushed off its seat by any air or condensate entering the trap. When the steam enters the trap, it passes through the reduced area at the face of the disc, increasing in velocity and, therefore, decreasing in pressure. Some of the steam is discharged directly into the outlet stream, but a portion of it passes to a control chamber above the disc. The disc snaps shut because the pressure in the control chamber above acts on the whole disc, while the inlet pressure of the high-velocity steam acts only on a small area of the disc.

A small bleed groove across the disc allows the steam and air to bleed out of the control chamber over time. When the force above the disc is overcome by the force of incoming steam, condensate or air on the face of the disc, the trap opens, discharging condensate that has accumulated during the cycle.



	PART LIST				
NO	PART NAME	MATERIAL			
1	Discharge Bolt	Stainless Steel AISI 304			
2	Strainer Screen	Stainless Steel AISI 304			
3	Body	ASTM A743 CA40F Corrosion resistant alloy			
4	Cover	Stainless Steel AISI 304			
5	Disc	Stainless Steel AISI 420			



TDK-71

THERMODYNAMIC STEAM TRAP



HEAD OFFICE - FACTORY

Atatürk Sanayi Bölgesi Hadımköy Mahallesi Mustafa İnan Caddesi No: 44 Arnavutköy - İSTANBUL Tel: +90 212 771 01 45 (pbx) | Fax: +90 212 771 47 27 info@ayvaz.com | www.ayvaz.com

Cona Caserta/Italy Ayvaz Germany Viernheim/Germany

Ayvaz Ukraine Kiev/Ukraine Kiev/Ukraine
 Tel: +39 0823 187 3988
 Tel: +49 62046014399
 Tel: +380 44 390 57 57

 rmolaro@ayvaz.com
 germany@ayvaz.com
 info@ayvaz.com.ua

Tricorr Warsaw/Poland
 Tel: +48 530 030 810
 Tel: +99 (455) 579-84-32
 Tel: +20 122 819 78 29

 +48 533 603 335
 ahayatov@ayvaz.com
 andrew.eid@ayvaz.c
 +48 tricorr.eu

: Ayvaz Azerbaijan Baku/Azerbaijan

: Ayvaz Egypt

Cairo/Egypt andrew.eid@ayvaz.com

	uncon e unconte u					
Ayvaz Gulf	: Ayvaz China	: Ayvaz Kazakhstan LLP	: Ayvaz N	: Ayvaz Serbia	: Ayvaz Vietnam	: Ayvaz Americas
Dubai/U.A.E	Ningbo/China	Almaty/Kazakhstan	Isperih/Bulgaria	Belgrade/Serbia	HCMC/Vietnam	Rhode Island/USA
Tel: +971 563550822	Tel: +86 152 5830 7361	Tel: +7 (727) 327 97 57	: Tel: +359 8431 27 32	: Tel: +381 61 658 70 52	: ggursoy@ayvaz.com	Tel: +1 401 737 8380
+971 501306871	msahin@ayvaz.com	info_kz@ayvaz.com	: office@ayvaz-n.eu	yakbiyik@ayvaz.com	: Tel: +84 89 8508345	: americas@ayvaz.com
mideast@ayvaz.com		•	•	•	•	

.....